
# **HOMEWOOD OPPORTUNITY**

2614 19TH STREET SOUTH HOMEWOOD, AL 35209



205.823.3030 TheRetailCompanies.com







This information contained herein was obtained from sources deemed to be reliable; however The Retail Companies makes no guarantees, warranties, or representations as to the completeness or accuracy thereof.

**CALL FOR PRICING** 

#### **Bill Clements, CCIM** Bill@TheRetailCompanies.com 205.823.3070

#### **Real Estate Is Our Passion**

## **HOMEWOOD OPPORTUNITY**

2614 19TH STREET SOUTH HOMEWOOD, AL 35209

Retail Companies

205.823.3030 TheRetailCompanies.com



#### TRAFFIC COUNTS

- Highway 280 (9,6550 VPD)
- Highway 31 (38,850 VPD)

## **HOMEWOOD OPPORTUNITY**

2614 19TH STREET SOUTH HOMEWOOD, AL 35209



205.823.3030 TheRetailCompanies.com



### **QUICK FACTS**

- · Prime midtown location in the heart of downtown Homewood
- Excellent access to Hwy 280 & Hwy 31.
- Direct visibility from Rosedale Dr (end of Hwy 280) (78,870,030 VPD)
- Monument signage is available.

# **HOMEWOOD OPPORTUNITY**

2614 19TH STREET SOUTH HOMEWOOD, AL 35209

Retail Companies

205.823.3030 TheRetailCompanies.com







### **Bill Clements, CCIM** Bill@TheRetailCompanies.com 205.823.3070

### **Real Estate Is Our Passion**

#### **Brooks Corr, CCIM** Brooks@TheRetailCompanies.com 205.823.3080

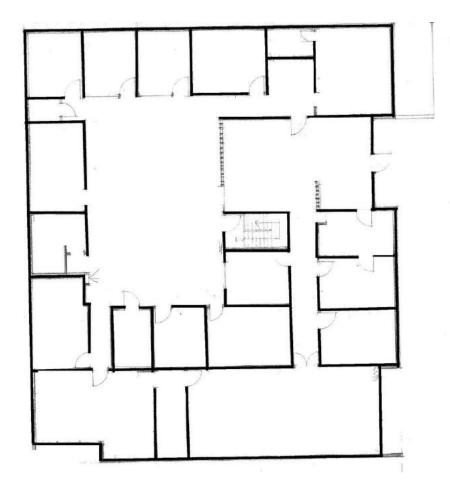
# **HOMEWOOD OPPORTUNITY**

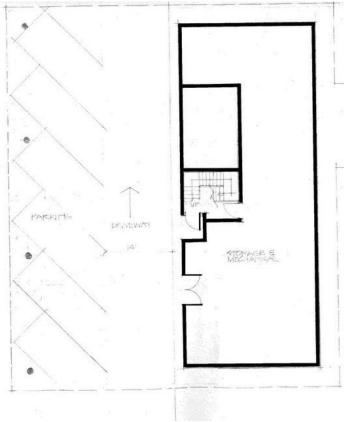
2614 19TH STREET SOUTH HOMEWOOD, AL 35209

The Retail Companies
205.823.3030
TheRetailCompanies.com

AVAILABLE FOR SALE/LEASE

### **PROPERTY SITE PLAN**





## **HOMEWOOD OPPORTUNITY**

2614 19TH STREET SOUTH HOMEWOOD, AL 35209

The Retail Companies

205.823.3030
TheRetailCompanies.com

**AVAILABLE FOR SALE/LEASE** 

#### **DEMOGRAPHICS**

	1 mile	3 miles	5 miles
Population			
2000 Population	10,051	78,443	193,086
2010 Population	9,602	76,697	178,97
2018 Population	10,376	81,670	187,192
2023 Population	11,071	84,674	191,91
2000-2010 Annual Rate	-0.46%	-0.22%	-0.76%
2010-2018 Annual Rate	0.94%	0.76%	0.55%
2018-2023 Annual Rate	1.31%	0.73%	0.50%
2018 Male Population	49.5%	49.1%	48.1%
2018 Female Population	50.5%	50.9%	51.9%
2018 Median Age	33.6	33.9	36.8
	1 mile	3 miles	5 miles
Median Household Income			
2018 Median Household Income	\$64,941	\$48,427	\$47,867
2023 Median Household Income	\$74,910	\$54,181	\$53,419
2018-2023 Annual Rate	2.90%	2.27%	2.22%
Average Household Income			
2018 Average Household Income	\$98,547	\$88,213	\$84,087
2023 Average Household Income	\$107,393	\$95,517	\$91,391
2018-2023 Annual Rate	1.73%	1.60%	1.68%
Per Capita Income			
2018 Per Capita Income	\$45,415	\$40,381	\$37,137
2023 Per Capita Income	\$50,114	\$43,842	\$40,417
2018-2023 Annual Rate	1.99%	1.66%	1.71%

**WATCH PROPERTY VIDEO** 

**CALL FOR PRICING**