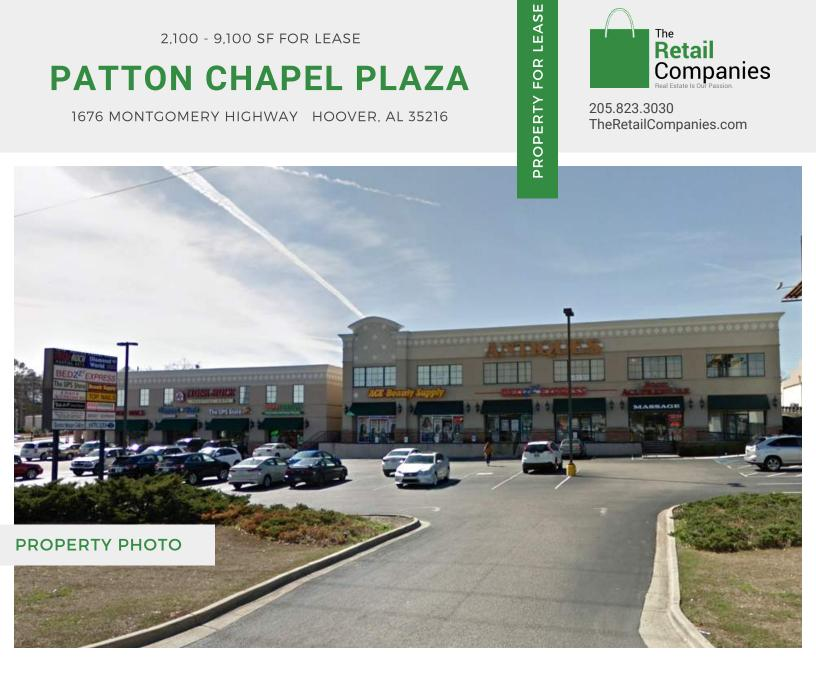
2.100 - 9.100 SF FOR LEASE

PATTON CHAPEL PLAZA

1676 MONTGOMERY HIGHWAY HOOVER, AL 35216



205.823.3030 TheRetailCompanies.com



QUICK FACTS

- Located in the highly-desired Hoover retail submarket
- Property located 1 mile north of the Riverchase Galleria
- Direct visibility from Highway 31 (35,470 VPD)
- · Pylon signage is available

This information contained herein was obtained from sources deemed to be reliable; however The Retail Companies makes no guarantees, warranties, or representations as to the completeness or accuracy thereof.

2,100 - 9,100 SF FOR LEASE

PATTON CHAPEL PLAZA

1676 MONTGOMERY HIGHWAY HOOVER, AL 35216



205.823.3030 TheRetailCompanies.com



2,100 - 9,100 SF FOR LEASE

PATTON CHAPEL PLAZA

1676 MONTGOMERY HIGHWAY HOOVER, AL 35216

The Retail Companies

205.823.3030 TheRetailCompanies.com

PROPERTY FOR LEASE

PHOTOS & AVAILABLE SPACES





PATTON CHAPEL PLAZA

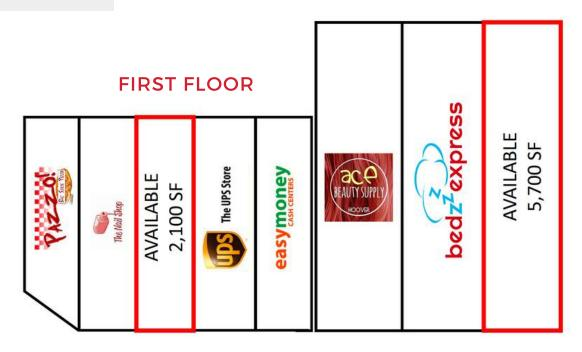
1676 MONTGOMERY HIGHWAY HOOVER, AL 35216

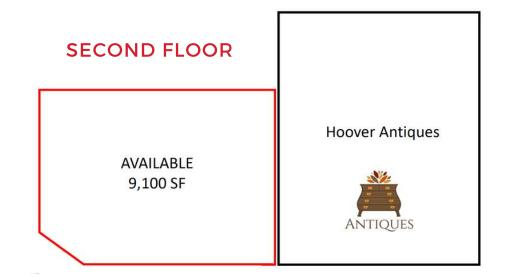
The Retail Companies

205.823.3030
TheRetailCompanies.com

PROPERTY FOR LEASE

SITE PLAN





PATTON CHAPEL PLAZA

1676 MONTGOMERY HIGHWAY HOOVER, AL 35216

The Retail Companies
Real Estate Is Our Passion.

205.823.3030 TheRetailCompanies.com

PROPERTY FOR LEASE

DEMOGRAPHICS

	1 mile	3 miles	5 miles
Population			
2000 Population	7,654	57,536	105,510
2010 Population	7,910	65,054	122,720
2018 Population	7,970	67,681	131,042
2023 Population	7,981	69,183	135,425
2000-2010 Annual Rate	0.33%	1.24%	1.52%
2010-2018 Annual Rate	0.09%	0.48%	0.80%
2018-2023 Annual Rate	0.03%	0.44%	0.66%
2018 Male Population	49.9%	47.7%	48.0%
2018 Female Population	50.1%	52.3%	52.0%
2018 Median Age	34.8	36.5	38.1

	1 mile	3 miles	5 miles
Median Household Income			
2018 Median Household Income	\$53,154	\$64,633	\$75,616
2023 Median Household Income	\$59,789	\$73,952	\$82,639
2018-2023 Annual Rate	2.38%	2.73%	1.79%
Average Household Income			
2018 Average Household Income	\$71,151	\$90,276	\$104,614
2023 Average Household Income	\$80,154	\$99,837	\$113,974
2018-2023 Annual Rate	2.41%	2.03%	1.73%
Per Capita Income			
2018 Per Capita Income	\$29,400	\$38,434	\$43,254
2023 Per Capita Income	\$32,919	\$42,338	\$47,023
2018-2023 Annual Rate	2.29%	1.95%	1.68%